September 2018

Message from the President

Hello everyone,

I am loving this weather a lot better than the recent weeks, it makes it easier to work outside. The chipmunks are stealing the seeds from my sunflowers and the crickets are starting to chirp in the evening so we all know what that means...end of summer!

I really enjoyed the Barn Quilt talk and workshop by Suzi Parron. I hope everyone else did. Thank you to Sharon Perry for making it all happen! I think every barn should have one!

September starts a new year for the guild so don't forget your dues for the next meeting. I am taking suggestions for programs and have a couple of things in the works so bring your ideas to the next meeting.

See you all in a couple of weeks and have a great Labor Day Weekend!

Andrea Blaisdell



Officers

President Andrea Blaisdell 635-8389

Vice President Lisa Vilord 888-7239

Secretary <u>Grace Sweet &</u> 244-7123 <u>Robin Wright</u> 635-9550

Treasurer Lois Lemaire 253-7789

Program Chairman By the Month

Newsletter Editor Julie Rohleder 888-3834

Sunshine Chairman Donna Merriam 888-3691

Membership Chairman & Librarian Jan Kuhn 851-8341

> Charity Quilts Marion Seasholtz 635-2731

Common Threads Quilt Guild meets the first Thursday of every month at 6:30 PM at the Sterling View Club House in Hyde Park Dues are \$15 annually

Secretary's Report

Called to order: 6:30 pm

Present: Full house

Guests: Guests were introduced

Birthdays: 6 members celebrated birthdays in August.

Drawings: Just for coming goes to Lois Keith and the Food Shelf goes to Kathleen Manning. **Secretary's Report:** Sharon moved to approve, seconded and passed. Correction - Ricky Tims had some property lost but not the house.

Treasurers Report: Sharon moved to approve, seconded and passed.

Sunshine Cards: None this month

Block of the Month - Carol Moulton- Jane Payne won the block of month blocks. Carol has decided to change to a mystery quilt for the next several months. Information distributed, will be added to the newsletter.

Sunshine Quilts: If you have any quilts to donate please place your name on it so you can get credit for it. Donations can also be given to Martha or Andrea and they will get them to Marion. **Old Business:**

Antiques and Uniques: We made \$91 in sales of smaller items and were able to talk with people about the upcoming quilt raffle. The lot fee was \$50.

New Business:

Martha shared local project that is looking for volunteers, the Johnson Public Library is making Flannel Board stories. They are looking for people interested **in** helping make these. Let Martha or the library know if you are interested in helping.

Reminder from membership: September is membership month.

Sew and Tell

Program presented by Suzi Parron, Barn Quilt classes on Saturday. Adjorned:



Calendar

Sept 6th

Regular Meeting 6:30 PM Dues are Dues!

BLOCK OF THE MONTH TO BE A MYSTERY QUILT

This year instead of doing a new block each month, we will be doing a mystery quilt. Each month will be a new step in the quilt. (There are 7 steps in all.) What will it be when it's done? That's the mystery!

A mystery quilt is the fun way to make a quilt and keep the final look a "mystery" until the last steps



Food Shelf Wish List

(Straight from the Food Shelf)

Canned Spaghetti Sauce Canned Fruit Canned Vegetables Macaroni & Cheese Canned Pasta Soup Cereal Tuna Personal Items for Women Toothpaste Toothbrushes (for children, too!) Soap Shampoo Coffee Healthy Snacks Laundry Detergent Dish Detergent





Happy Birthday to:

Melody Chase Elaine Foster Martha Corey Pat Slack Jane Langdell September 2nd September 8th September 18th September 26th September 27th

Dues are Due in September

Yes it is that time of year again. Please bring \$15 in cash or check to the September meeting.

Not going to be here in September? You can mail them to:

Jan Kuhn 109 Oakwood Drive Hyde Park, VT 05655

of assembly.

Also let her know of your phone number, mailing address, or email address has changed.

Anyone who does not renew by the end of the November meeting will be dropped from the Newsletter mailing list, so be sure to get your dues paid!

Treasurer's Report

Cash on hand Deposits:	End of July 2018		\$3,827.89
-	Barn Quilts (26 people)	\$1,170.00	
	Antiques & Uniques	\$ 91.00	
		\$1,261.00	\$5,088.89
Expenses:			
	Julie Rohleder (Newsletter)	\$ 14.00	
	Supplies - Barn Quilt Meeting & Workshop	\$ 70.50	
	Suzi Perron Fees	\$1,650.00	
		\$1,734.50	\$3,354.39
Submitted by Lois Lemaire			




Next Meeting: Three hings to remember: 1. Show and Tell 2. Food for the Food Shelf 3. Dues !!!!

Mystery Quilt Part One

Size? I hope you'll have some fun with this one - I won't spoil the mystery - but just so you know a little of what you'll be making: it's a wall guilt of 40" x 40" approximate finished size. It is suitable as a project to make larger for a full size quilt (and I'll talk a little about that at the end of the project).

Technique? It's easy and you'll learn a neat technique that I know you'll use again and again. If you are new to guilting you will be able to do this one. If you are an experienced guilter you will have fun and see a new opportunity here. You can rotary cut all the pieces easily, no templates are needed.

Fabrics? You could do the whole quilt with only 4, but I love scrappy quilts so I'll encourage you to use some variety for some of the fabrics.




Fabric A Example


Fabric A - lightest and brightest

This fabric should stand out from the others. A yellowgold, yellow-mustard is what I'm using in my sample. But you could use a bright yellow, lime, fuchsia - if you use a printed fabric the bright color should be prominently visible. Fabric A is a good choice for a scrappy look if you have 3-4-5 fabrics with similar coloration but different prints.

Fabric B - deepest and darkest

This fabric will be a main background and should be deep toned, it could be navy, black, purples. A swirled deeptone batik would be nice too. Fabric B is also a good choice for scrappy look, if you want to have a scrap look, use at least 4-5 fabrics for the B section.





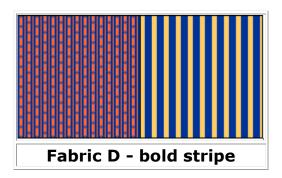
plaids or print

Fabric C - A plaid or multi-print

This should be a medium value color fabric. I recommend a plaid, but a medium size print with several colors in it would be OK, too. Picking up a bit of the color from Fabric A isn't a bad idea - but this fabric must be intermediate in depth of color between A and B. My choice for my sample is the middle plaid shown here with the maroon background and gold and green lines.

Fabric D - a bold stripe

This fabric should be a bold stripe which contrasts strongly with A, B, C fabrics. The stripe on the right is my choice for my sample. There needs to be a clear contrast especially between the plaid C fabric and the D stripe.



How Much Fabric?

Yardage is given for 42" width fabric, strips are to be cut selvedge to selvedge. I've allowed a little extra, but if you often make "bad cuts" you might want to add 1/4 yard to my figures.

Fabric A: 3/4 yard light-bright, 1 yd for extra margin (good if mixed scraps)

- Fabric B: 3/4 yard deep (good if mixed scraps)
- Fabric C: 2/3 yard plaid or medium print

Fabric D: 2/3 yard bold stripe

How to Cut? (selvedge to selvedge) Fabric A: cut 1 strip 4.5" wide and 8 strips 2.5" wide Fabric B: cut 4 strips 4.5" wide and 2 strips 2.5" wide Fabric C: cut 4 strips 4.5" wide and NO 2.5" strips Fabric D: cut 4 strips 4.5" wide and NO 2.5" strips

I always wash and iron my fabric before cutting, but if you like to work with unwashed fabric, use all unwashed.